

Overview

Course Delivery

Modules 1-2

Modules 3-4

Modules 5-6

Modules 7-9

Modules 10-12

Graduate Story

11 Image Gallery

Price Information


- Enrolling
- Supporting You

## Overview

This City & Guilds accredited Machine Embroidery course is an advanced study programme aimed at experienced students who want to enhance their skills & commercialise their work.

Students with a lot of demonstrable experience or those who have previously completed our skill stage 3 or level 3 machine embroidery course have the opportunity to study on our City & Guilds Accredited Skill Stage 4 Course.

At this level students will be able to continue developing personal research and technical skills to form a unique collection of work at a professional level.



# **Course Delivery**

This course is supplied as a distance learning course where course materials and tutor assessments are delivered digitally and work is returned to your tutor via digital presentation.

You will work through written and illustrated course materials which are supplemented with 'how to' videos and online galleries. Your coursework will be reviewed by your tutor and periodically by an Internal Quality Assessor. You will be provided with written feedback and, if needed, you will be able to re-submit altered work.

You can contact your tutor at any time to request your work to date be reviewed and suggestions for future progress be made.




#### MODULE 1: SELF CHOSEN DESIGN PROJECT (SCDP)

Students get to chose their own design project to work on throughout the course.

#### MODULE 2: RAISED & PADDED

- Research and sampling
- Continue to create SCDP.



### MODULE 3: TRANSPARENT & BONDED

- Research
- Transparent and bonded samples
- Completion of SCDP.

#### MODULE 4: GOLD METALIC EMBROIDERY

• History of British Embroidery.





#### MODULE 5: INTRODUCTION TO DIFFERENT METHODS

- Felt
- Paper
- Silk Paper
- Soluble Embroidery sampling.

#### MODULE 6: EXPLORATION OF FURTHER TECHNIQUES

- Pulled and drawn thread sampling
- Dye and paint techniques
- Research embroidery from different geographical areas.



### MODULE 7: COLOUR REMOVAL, SPRAY & HEAT SAMPLES

• Design and make first final piece.

#### **MODULE 9: MAKE FINAL PIECE**

• Design and make first final piece.

#### MODULE 8: APPLIQUE & FINISHING SAMPLES

• Design and make second final piece.



#### **MODULE 10: PROFESSIONAL PRACTICE**

- Produce a professional CV and profile
- How to cost up items for the purpose of selling to customers.

#### MODULE 11: PROFESSIONAL PRACTICE CONTINUED

- Learn how to plan promotional activities
- Business planning for textiles artists
- Working to commission.

#### **MODULE 12: PRESENTATION**

Full presentation compiled of all work for submission.






"I would absolutely recommend this course. This is for certain one of the most enjoyable things I have ever done. My only regret is that I didn't find it sooner! My advice? Do not hesitate to enrol! Fantastic help from expert tutors is just a mouse click away when/if needed. Once you start a course, simply enjoy every stitch!"

#### Hayley Semper - Machine Embroidery Skill Stage 4





Bare of the

11. Machine Embroidery Skill Stage 4 | School of Stitched Textiles.



### Price Information

#### **Completion.**

At the end of the course we'll produce an online video showcasing the highlights of your learning journey. Since all of our courses are delivered via distance learning, you will not have to travel to the centre or transport physical work.

#### Pricing.

The cost of the course depends on how many modules you wish to pay for at once. For up-to-date pricing information, please visit the **price page on our website**.

Students are allowed up to 2 year to complete this course.

# Enrolling

We open enrolment to new students 3-4 times throughout the year. This is your chance to secure a place on your chosen course and begin your creative journey.

As the UKs largest distance learning offering online accredited textile craft courses, demand for these courses is high. Therefore we only invite those who have previously 'expressed an interest' to enrol. If you'd like to be invited to enrol when it opens then please make sure you **register your interest**.

Upon enrolment you will be asked to agree to and abide by <u>SST's terms &</u> conditions relating to this course.



# Supporting you

Although our courses are taught via distance learning we encourage students to connect with each other to share their learning journeys.

When students enrol they are invited to join their own unique 'group' on Facebook. These groups include students who will be starting their course at the same time as you.

This is a great way of allowing students to really feel like they are part of a group where they are able to express any concerns and share their creative progress. We also hold regular 'live chat' sessions with tutors.





School of Stitched Textiles was live. Published by Gail Cowley [?] - January 9









#### School of Stitched Textiles (SST) Limited

Eccles Farm Needlecraft Centre Eccles Land Bispham Green Ormskirk Lancashire, UK L40 3SD

T: 01257 463163 E: info@safost.org W: www.sofst.org

School of Stitched Textiles, All Rights Reserved. Registered in England in Wales No. 05935078

